## Safety Profile of Viread and Truvada

Ian McGowan, MD PhD FRCP Cape Town MTN Regional Meeting September, 2008



#### Overview

- Safety assessment in drug development
- Physiology 101
  - Renal
  - Bone
  - Liver
- Safety profile of VOICE products
- Safety assessment in VOICE

## Safety Assessment in Drug Development

## Phases of Safety Surveillance

Phase	Туре	N	
Preclinical	GLP	N/A	
Phase 1	GCP +++	40	
Phase 2	GCP ++	200	
Phase 2B/3	GCP +	4200	
Phase 4	?	?	

#### Incidence of Adverse Events

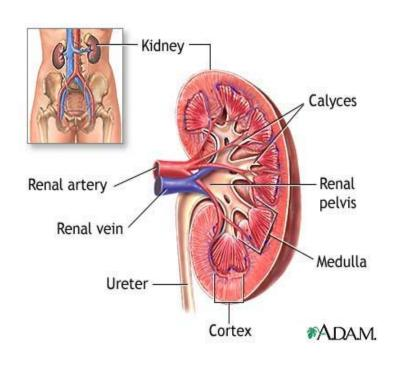
	Number of participants needed to detect X cases of AE		
Incidence of AE	One Case	Two Cases	Three Cases
1:100	300	480	650
1:200	600	960	1,300
1:1000	3,000	4800	6,500
1:2000	6,000	9600	13,000
1:10,000	30,000	48,000	65,000

## Physiology 101

## Viread / Truvada Safety Issues

- Key safety issues
  - Renal toxicity
  - Reduced bone density
  - Liver problems
    - Lactic acidosis and hepatomegaly
    - Acute exacerbation of Hepatitis B
- Renal, bone, and liver AE important <u>but</u>
   rare

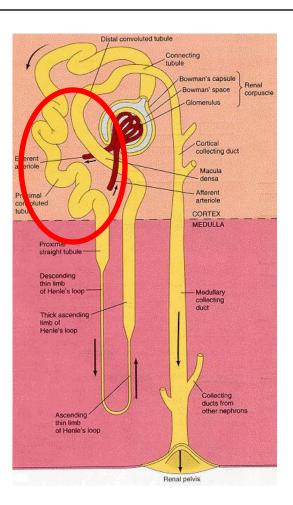
#### Renal



- We have two kidneys weighing about 400 g each.
- Filters about 160 L per day producing about 1.5L urine per day
- Complex process of filtering and reabsorption of plasma:
  - Na+, bicarbonate, glucose, and amino acids

## The Nephron

- Functional unit of the kidney
- 1 million nephrons per kidney (±250,000).
- Key elements
  - Glomerulus
  - Proximal tubule
  - Loop of Henle
  - Distal tubule
  - Collecting ducts



#### Glomerular Filtration Rate (GFR)

- The amount of filtrate formed per unit time.
- Normal value: 110 ml/min, 160 L/day
- Can be estimated by measuring creatinine clearance (eCR)
- eCR can be calculated using the Cockcroft-Gault formula
- GFR decreased in renal disease


#### Cockcroft-Gault Formula

(140-Age) x Mass (in Kilograms) x (0.85 if female)

72 x Serum Creatinine (in mg / dL)

## Fanconi Syndrome

- Global dysfunction of the proximal tubule
- Leads to acidosis, bone disease, and electrolyte disturbance
- Mechanism: drug accumulation in proximal tubule



#### Bone

- Primarily made of collagen and hydroxyapatite
- About 206 bones in the human body
- Initial skeleton of cartilage in infants
- Replaced with bone by osteoblasts
- Always growing and breaking down
  - Osteoblasts form new bone cells
  - Osteoclasts break bone cells down
  - Osteocytes mature bone cells



#### **Definitions**

- Osteopenia
  - Bone mineral density (BMD) that is lower than normal peak BMD but not low enough to be classified as osteoporosis
- Osteoporosis
  - BMD 2.5 standard deviations below peak bone mass
- Osteomalacia
  - Softening of the bones due to defective bone mineralization

#### Causes

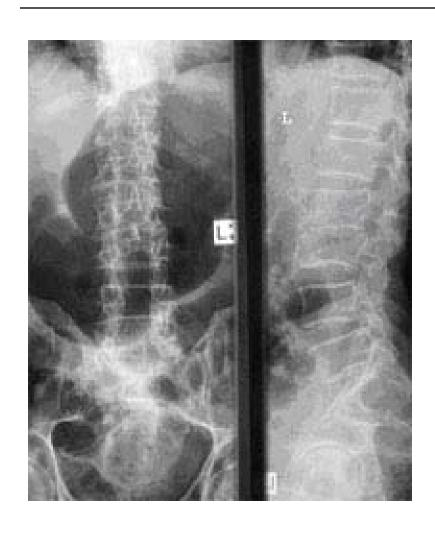
- Osteoporosis
  - Pregnancy and breast feeding
  - Menopause
  - Steroids
  - Chronic disease

- Osteomalacia
  - Insufficient sunlight exposure,
  - Insufficient nutritional quantities of vitamin D or phosphorus
  - Renal tubular acidosis
  - Chronic renal failure

### Diagnosis of Bone Disease

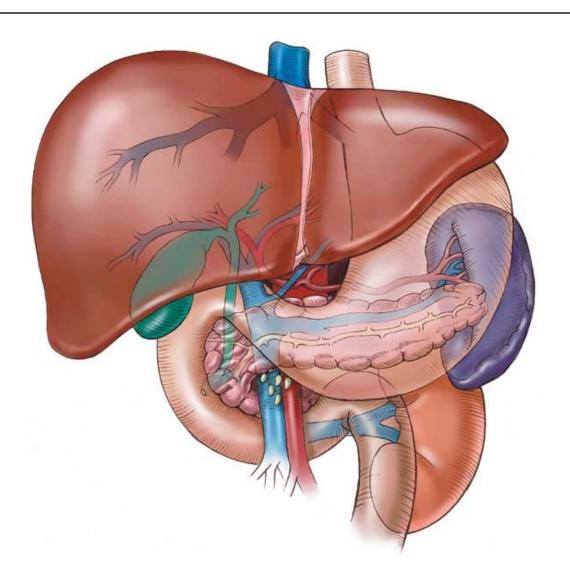
- Clinical
  - History of fractures
- Laboratory
  - Bone biomarkers
- Radiological
  - Plain radiographs
  - CT
  - Bone density (DXA)
  - Isotope bone scans

## Osteoporosis & Osteomalacia





## Liver

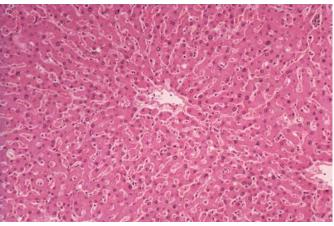


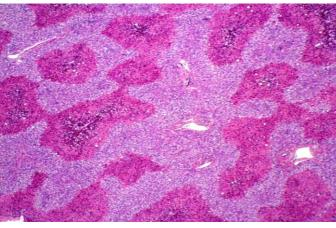
#### Liver

- The largest internal organ in the human body
- Plays a major role in metabolism and has number of functions in the body, including:
  - Glycogen storage
  - Decomposition of red blood cells
  - Production of bile
  - Plasma protein synthesis
  - Drug metabolism and detoxification

## Liver Dysfunction

- Causes
  - Viral hepatitis
  - Drug toxicity
- Manifestations
  - Asymptomatic
  - Fulminant liver failure
- Diagnosis
- Clinical
  - Laboratory
    - Hepatitis serology
    - AST, ALT, bilirubin
  - Radiological / histopathological





# Safety Profile of VOICE Products

#### Safety Profile of VOICE Products

- VOICE product safety data based on:
  - Preclinical data non human primate studies
  - Clinical trial data
    - GS 903
    - GS 934
    - FHI Viread prevention study
  - Post-marketing surveillance
  - Case report literature
- Very limited data in HIV negative population

#### Viread





#### Viread

- Tenofovir disoproxil fumarate
- Approved in the US in 2001
- Oral bioavailability 25%
- Plasma half-life 17h
- In vitro half-life 60h
- Tenofovir excreted unchanged in urine
- PK not influenced by age, gender, or weight
- Pregnancy Category B

## Adverse Reactions (≥ 10%)\*

- Rash
- Diarrhea
- Headache
- Pain
- Depression
- Asthenia
- Nausea



#### Truvada

- Combination of tenofovir disoproxil fumarate (300mg) and emtricitabine (200mg)
- Safety profile reflects this combination
- Pregnancy category B

## Adverse Reactions (≥ 10%)\*

- Diarrhea
- Nausea
- Fatigue
- Dizziness
- Depression
- Insomnia
- Abnormal dreams
- Rash

## FHI Viread Prevention Study

- Phase 2 randomized , double blind placebo controlled trial
- Conducted between June 2004 and March 2006 in Ghana, Cameroon, and Nigeria
- N = 936 HIV negative women
- Primary endpoints:
  - ≥ G2 creatinine
  - ≥ G3 AST, ALT, Phosphorus

## FHI Safety Data

- Premature closure of Cameroon and Nigeria sites diminished data sets
- 428 person-years of laboratory testing
- Drug was used for approximately 69% of all study days
- Person-years of safety follow-up:
  - TDF: 210.2
  - Placebo: 217.6
- No significant difference between TDF and placebo

#### Tenofovir Renal Issues

- Administration of nucleotide drugs associated with renal toxicity
  - Cidofovir > adefovir > tenofovir
- Key manifestations
  - Fanconi syndrome
  - Mild renal insufficiency
  - Acute renal failure
- Renal issues uncommon in patients without pre-existing renal disease or use of nephrotoxic drugs

### Tenofovir Induced Nephrotoxicity

#### Preclinical

 Prolonged administration (> 8 months) of s.c. tenofovir (30 mg / kg / day) in macaques results in Fanconi syndrome

#### Clinical Trials

- GS 903: No difference in renal function after 144 weeks
- GS 934: After 48 weeks modest changes in GFR
  - Truvada + EFV

- 1 ml/min

AZT + 3TC + EFV

+ 6 ml/min

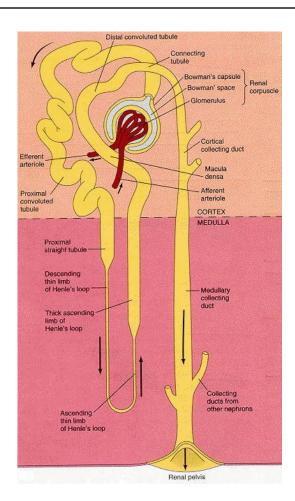
#### **Observational Studies**

	N	GFR	
		TDF	Control
Winston et al.	948	- 5.6 ml/min	- 1.3 ml/min
Gallant et al.	658	- 13.3 ml/min	- 7.5 ml/min
Mauss et al.	174	(97 ml/min)	(107 ml/min)
Nelson et al.	455,000	0.5% renal SAE	N/A

# Safety Assessment in VOICE

#### Renal

- Exclusion criteria:
  - Serum creatinine greater than the site laboratory ULN for women
  - Calculated creatinine clearance less than 60 mL/min by the Cockcroft-Gault formula
  - Abnormal urinalysis
    - Protein
    - Glucose
- Lab monitoring



#### Bone

- Exclusion criteria:
  - Pathologic bone fracture not related to trauma
  - Serum phosphate level below site laboratory LLN for women
- VOICE B Study
  - DXA
  - Bone biomarkers
    - Bone turnover
    - Bone mineral metabolism



## **Bone Density**

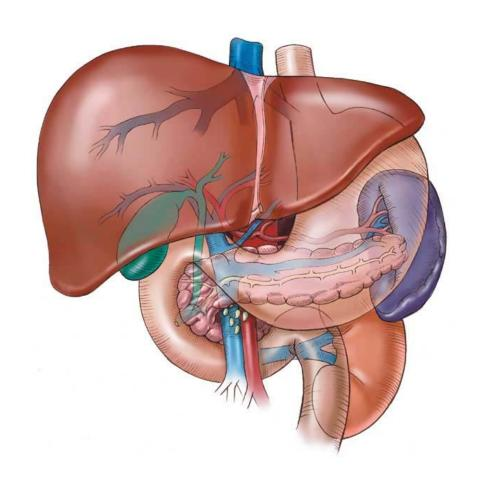


#### **BMD** Assessment

- □ T-score (VOICE participants ≥ 30 years)
  - BMD compared with what is normally expected in a healthy young adult of your sex.
- □ Z Score (VOICE participants < 30 years)
  </p>
  - BMD compared with what is normally expected for participant's age, sex, weight, and ethnic or racial origin.

#### Liver

- Exclusion criteria:
  - AST or ALT greater than 1.5 x site laboratory ULN
  - Positive for HBsAg test result
- Laboratory monitoring



## **VOICE Toxicity Management**

- Renal
  - Proteinuria / glycosuria
  - Creatinine
  - Phosphate
- Bone
  - Fractures

- Liver
  - AST/ALT
  - Lactic acidosis
  - Hepatitis B infection

## Pharmacovigilance

The pharmacological science relating to the detection, assessment, understanding and prevention of adverse effects, particularly long term and short term side effects of medicines

## Pharmacovigilance Meeting

- To review MTN approach to safety monitoring in VOICE study
- Key stakeholders
  - MTN safety physicians
  - DAIDS Medical Officers
  - SCHARP/FHI
- Input from Gilead Sciences safety team on best practices

#### Conclusions

- VOICE will generate a significant increase in laboratory and clinical AE
- Need to develop best practices for VOICE pharmacovigilance
- Site staff will require enhanced safety training

## Thank You